



COVID-19 YEAR IN REVIEW MARCH 11, 2021

SECRETARIES BRIAN BLALOCK (CYFD), TRACIE COLLINS, M.D. (DOH), KATRINA HOTRUM-LOPEZ (ALTSD), DAVID R. SCRASE, M.D. (HSD)

INVESTING FOR TOMORROW, DELIVERING TODAY.

NEW MEXICO'S HEALTH & HUMAN SERVICES TEAM



Gov. Michelle Lujan Grisham



Sec. Brian Blalock, Children, Youth & Families Dept.



Sec. Tracie Collins, M.D. Health Dept.



Sec. Katrina Hotrum-Lopez, Aging & Longterm Services Dept.



Sec. David Scrase, M.D. Human Services Dept.

THURSDAY, MARCH 11 COVID-19 UPDATE

POSITIVES:

- 236 new cases
- 187,720 total cases statewide

HOSPITALIZATIONS:

- 130 current COVID-19 hospitalizations
- 31 on ventilators
- 13,337 total hospitalizations

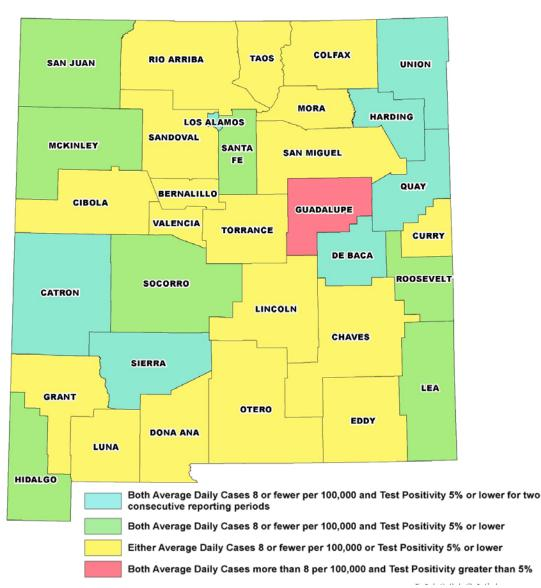
DECEASED:

- 6 additional deaths
- 3,845 total deaths statewide



COVID-19 AVERAGE DAILY CASE RATES BY TEST POSITIVITY, 2/23 – 3/8, 2021

- 13 counties (more than 1/3 of State) improved to less-restrictive level (De Baca, Doña Ana, Eddy, Hidalgo, Lea, Los Alamos, McKinley, Otero, Quay, Roosevelt, San Juan, Santa Fe and Socorro).
- 3 "larger counties" (pop>70,000) in green for first time (McKinley, Santa Fe, San Juan).
- Only 4 counties regressed (Guadalupe, Mora, Taos and Torrance) and of those 4, 3 went from Green to Yellow.
- Only 1 red county.
 - Every county has test positivity below 6%.





New Mexico Department of Health

COVID-19 Vaccine Dashboard

The New Mexico Department of Health (NMDOH) is leading the State of New Mexico's COVID-19 Vaccination
Preparedness Planning in close collaboration with other state agencies, public, private and tribal partners throughout the state.

Learn More

COVID-19 Vaccine Dashboard

Last Updated: 3/10/2021

New Mexico State Data

Total Doses Administered*

706,940

Percentage Of New Mexicans With At Least One Shot**

26.3%

Percentage Of New Mexicans Fully Vaccinated**

15.1%

Total Doses Received*

776,335

Doses Administered In The Last 7 Days

82,544

Total Registrants

710,737

Federal Data

Doses received by Veterans Administration, Indian Health Service, and Bureau of Prisons

212,280

https://cvvaccine.nmhealth.org/

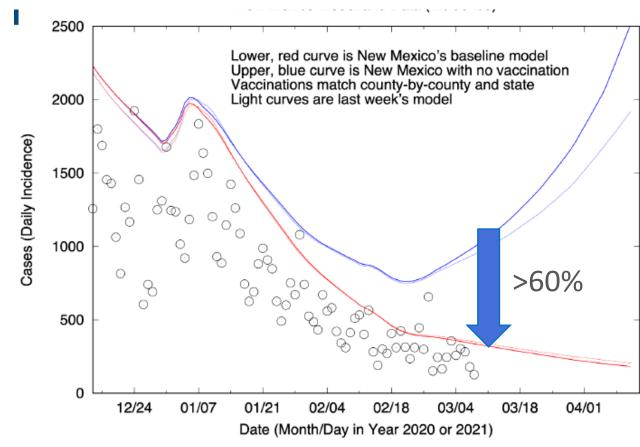
^{*}Doses administered may occasionally exceed doses received; in some cases, providers have been able to use six doses of Pfizer – not five – from each vial.

^{**}Percentages are based on the population of New Mexico aged 16 and over – approximately 1,680,605 (NM-IBIS).


EFFECT OF VACCINATION ON COVID-19 INCIDENCE

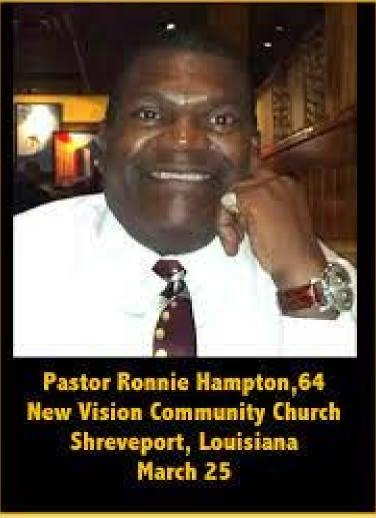
LOS ALAMOS NATIONAL LAB

- Vaccination lowering daily incidence by more than 60%.
- Quarantine, contact tracing, and tracing still critically important in epidemic control.
- NM would have already started to see rising cases last few weeks without vaccination.



https://cvmodeling.nmhealth.org/





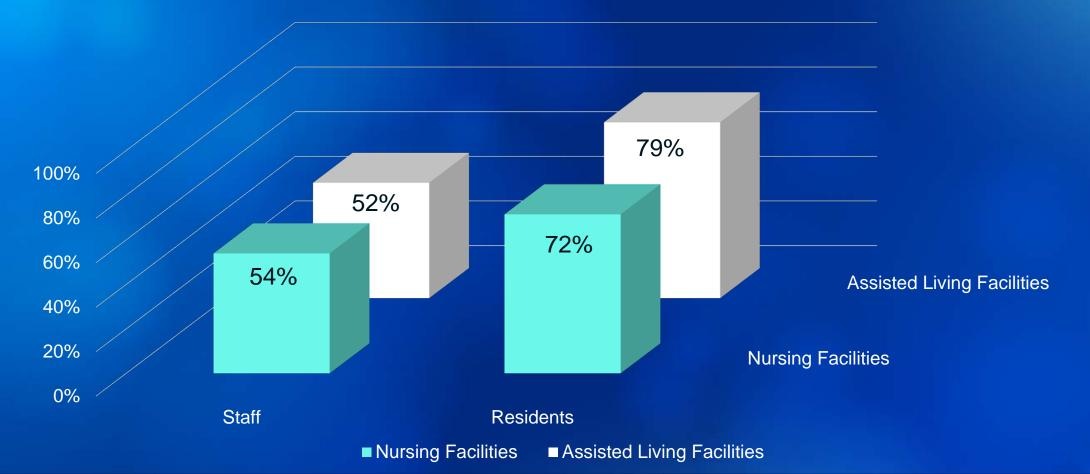
Reverend Ronnie Hampton of New Vision Community Church, was known for his annual movement 'Takin' it to the Streets' in Shreveport, Louisiana.

Over the years he has partnered with the Northwest Louisiana food bank to provide meals to more than 83 families every third Saturday at his church.

Days before his death, Hampton told supporters in at least two videos on social media, including one from his hospital bed, that Christians should not be afraid of the coronavirus and perhaps God was just using his infection to help him "get a little rest" or would use it to spread the Gospel.

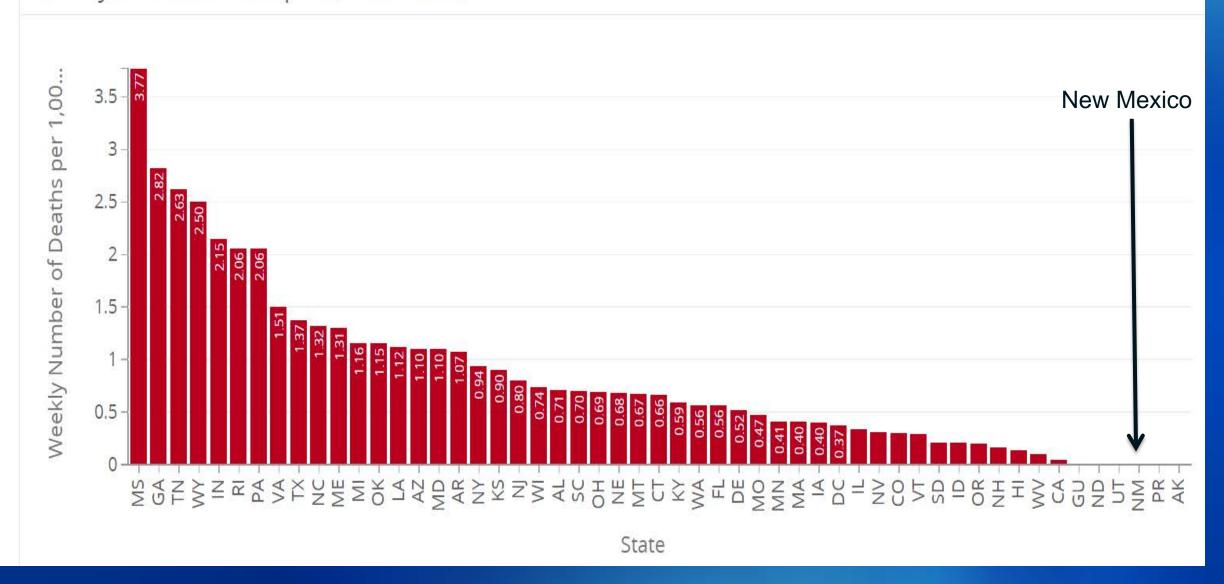


% Total Long-Term Care Facility Population Fully Vaccinated



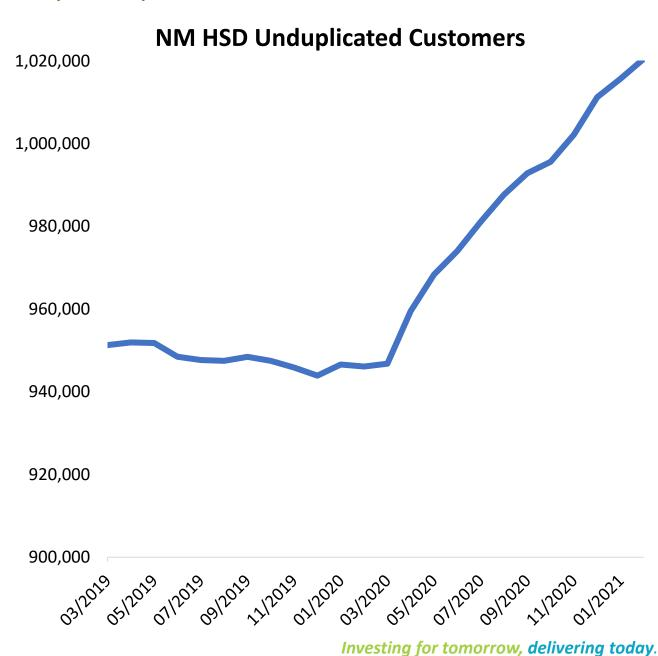
	Nursing Facilities				Assisted Living Facilities			
	Staff		Residents		Staff		Residents	
Census as of 3/7/2021	7394		4712		3983		4063	
	#	%	#	%	#	%	#	%
Fully Vaccinated	3991	54%	3368	72%	2065	52%	3204	79%

Weekly Resident Deaths per 1,000 Residents



HSD 2020 ACCOMPLISHMENTS: 1,015,733 CUSTOMERS

- Significant program enrollment growth since March 2020
 - (e.g., projected 9.5% Medicaid growth by March 2021); 20 additional waivers.
 - 340,000 new student SNAP enrollees
- Promotion of telehealth statewide.
- Transformed business model to safely meet customer and staff needs during pandemic.
 - Home based call centers
 - Parking lot services
 - Expanded on-line enrollment access



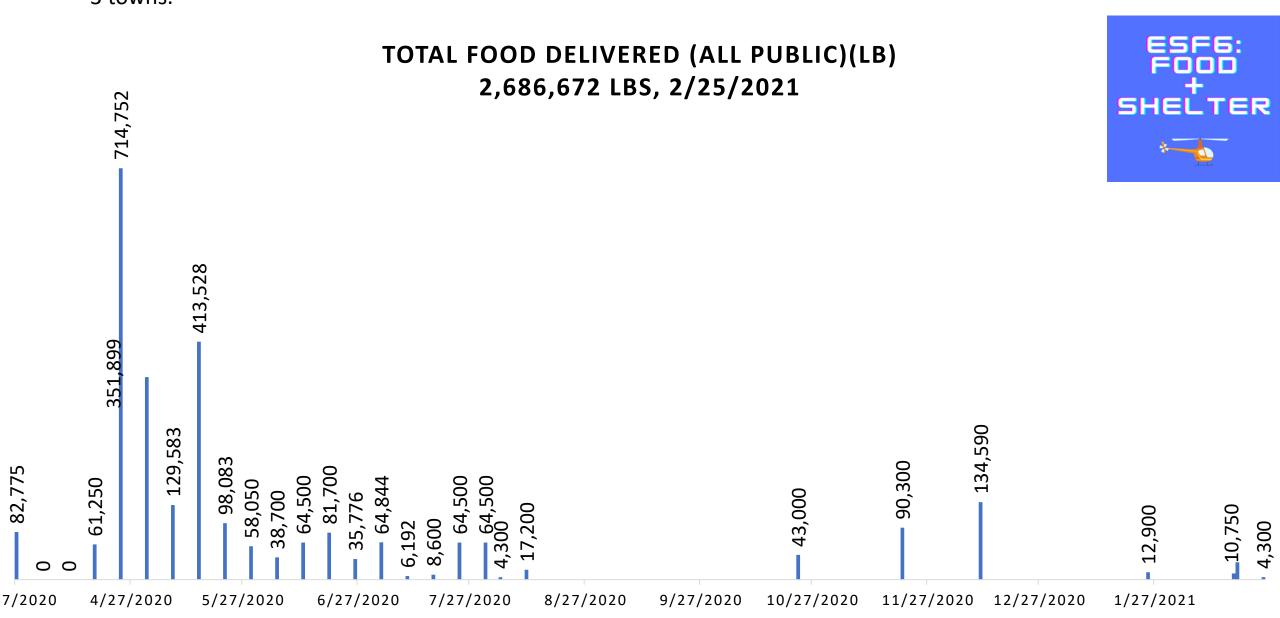
Lessons Learned – Building to Come Through the Pandemic Stronger

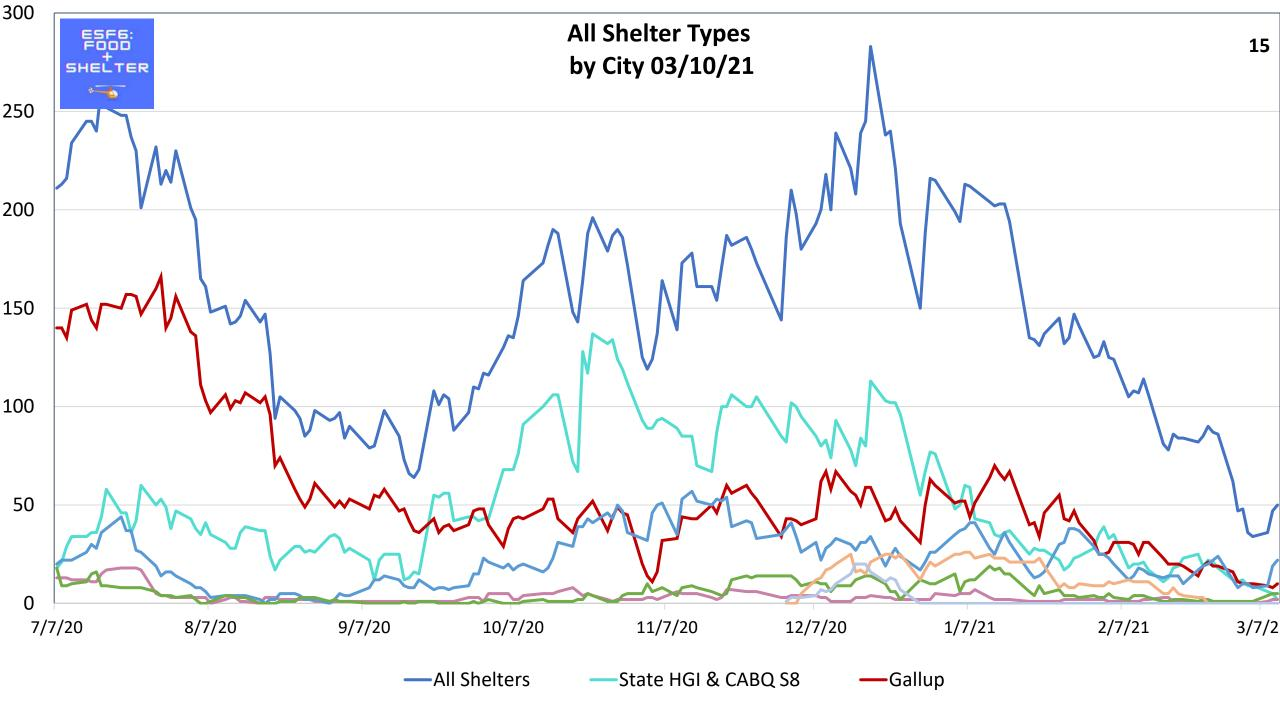


ESFE: FOOD + SHELTER

- Building telehealth options throughout the state for those sheltering
- Building substance use treatment services and permanent supportive housing that will last beyond the pandemic
- Improving our food delivery systems and state government collaboration to help reduce child hunger through the pandemic and beyond
- Learning from and collaborating with tribal nations, building relationships that will make us stronger as a state going forward.

- As of February 25th, 2021:
 - 2,686,672 lbs. of food delivered to 72 Tribal locations and 3 towns.





Lessons learned – new ways for youth to contact us

First of its kind, text-based reporting platform designed by and for older youth.





CONTACT REACH NM

24/7

TEXT US AT 505-591-9444

SCAN THE CODE TO ADD TO YOUR CONTACTS





A New Way for Youth to Reach CYFD

REACHNM TEXT REPORTING NOW AVAILABLE TO NEW MEXICAN YOUTH

The New Mexico Children, Youth and Families Department has launched a new service, REACH NM, providing text-based reporting and engagement. REACH NM allows young people to connect directly with CYFD workers for resources, help, and reporting potential abuse or neglect. The service is free to any New Mexican with a text-message enabled cell phone.

REACH NM is available 24 hours a day, 365 days a year. You can text with an expert for help finding resources in your community, reach out for assistance with basic needs for yourself or others, report concerns of abuse and neglect in your home, or report suspected abuse or neglect that may be occurring in someone else's home or in the community.

Help is a text away.

MAKING A DIFFERENCE IN NEW MEXICO

- Did our interventions really make a difference?
 - COVID-Safe Practices
 - Testing, Contact Tracing
 - Public Health Orders
 - Coordinated hospital systems
 - Vaccines
- They did!
 - 90% less cases
 - 86% less hospitalizations
 - 80% less deaths

COVID-19:	If we did nothing	Results of what we did	Difference (number less)
Cases	1,896,050	187,487	1,708,563
Hospitalizations	94,803	13,314	81,489
Deaths	18,961	3,839	15,122

Source: Projections, Presbyterian modeling team. NMDOH cases, hospitalization, death data.