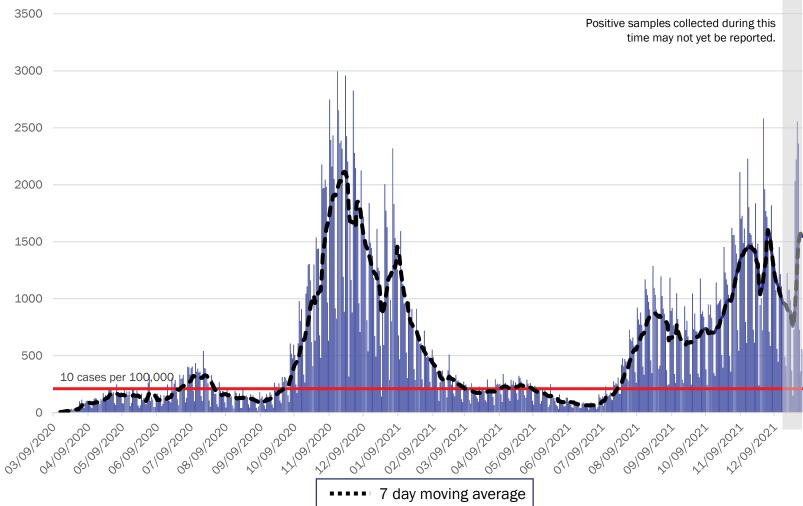
Investing for tomorrow, delivering today.



COVID-19 in New Mexico: Epidemiologic and Modeling Update

January 3, 2022

New Mexico COVID-19 Cases by Date of Specimen Collection January 3, 2022

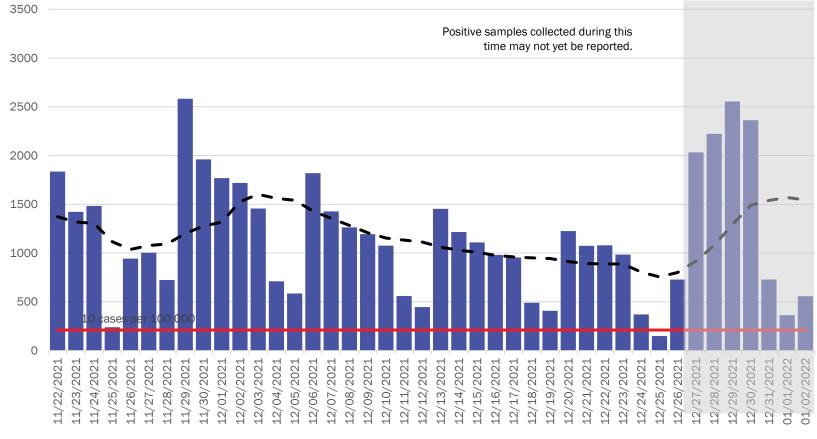


Source: Infectious Disease Epidemiology Bureau, Epidemiology and Response Division 01.03.2022, New Mexico Department of Health.



Investing for tomorrow, delivering today.

New Mexico COVID-19 Cases by Date of Specimen Collection Recent 6 Week View January 3, 2022



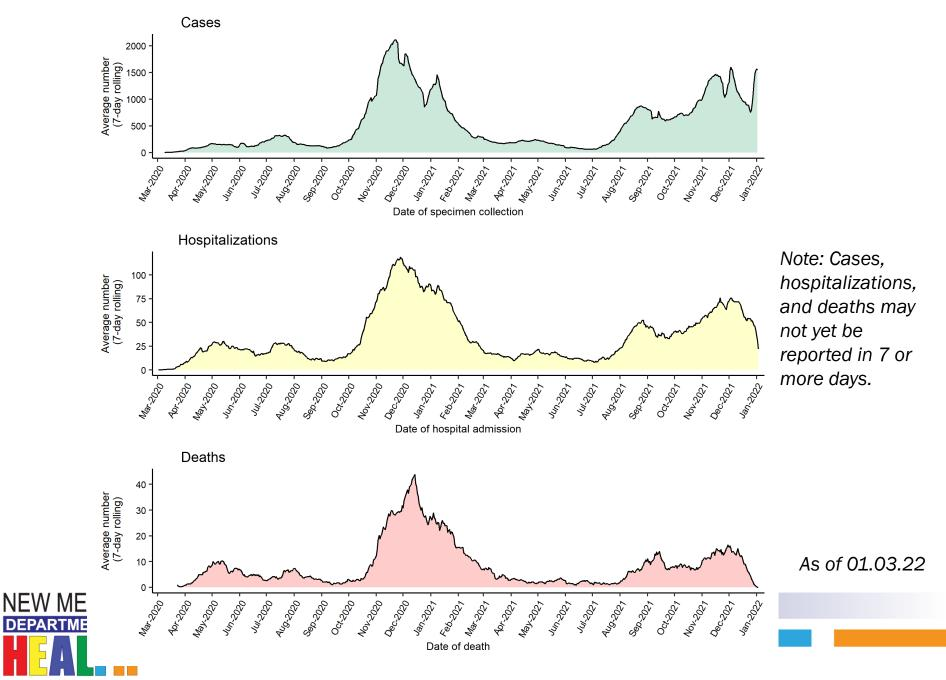
••••• 7 day moving average

Source: Infectious Disease Epidemiology Bureau, Epidemiology and Response Division 01.03.2022, New Mexico Department of Health.



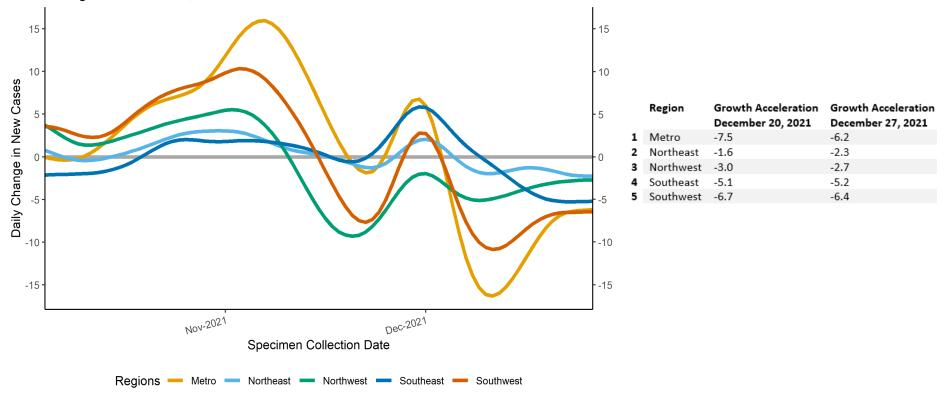
Investing for tomorrow, delivering today.

Average number (7-day rolling average) of cases, hospitalizations, and deaths over time



Epidemic Growth Acceleration

Daily Change in New COVID-19 Cases, by New Mexico Region, through December 27, 2021

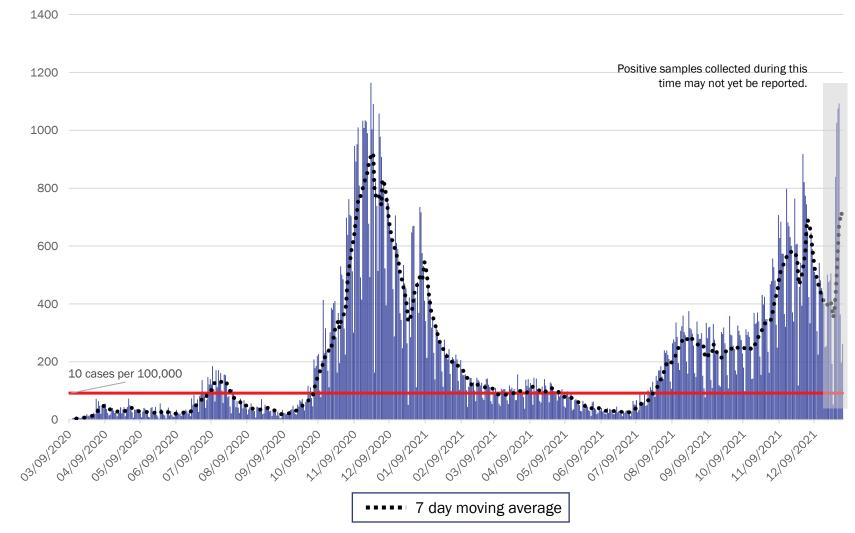


*Positive specimens collected in the last 7 or more days may not yet be reported to NMDOH. Case counts and growth acceleration during this time are underestimated.

Source: Infectious Disease Epidemiology Bureau, Epidemiology and Response Division 01.03.2022, New Mexico Department of Health.



Metro Region Case Count by Collection Date with 7 Day Moving Average January 3, 2022

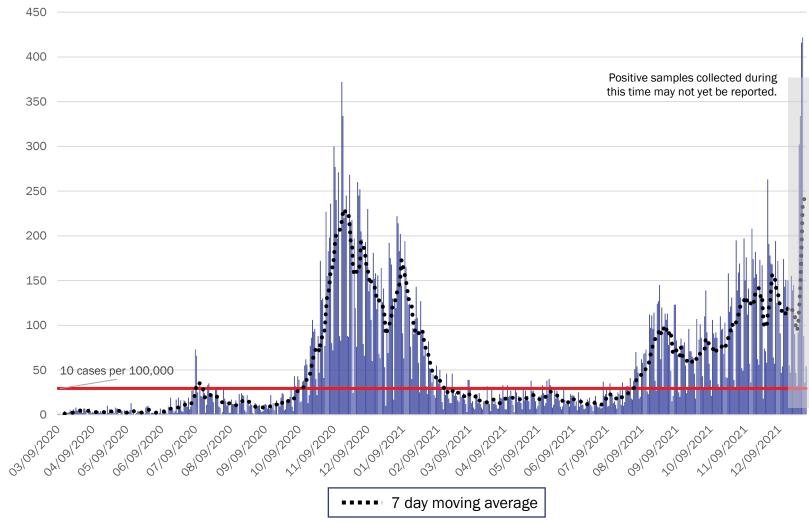


Source: Infectious Disease Epidemiology Bureau, Epidemiology and Response Division 01.03.2022, New Mexico Department of Health.



Investing for tomorrow, delivering today.

Northeast Region Case Count by Collection Date with 7 Day Moving Average January 3, 2022

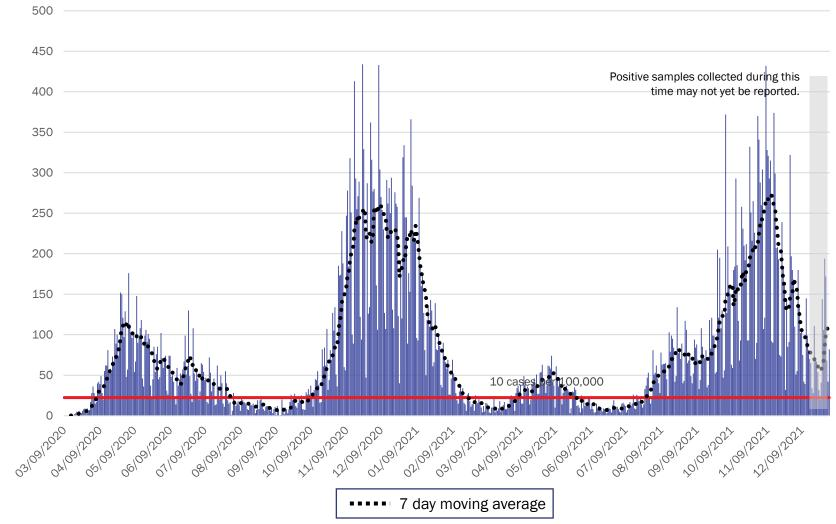


Source: Infectious Disease Epidemiology Bureau, Epidemiology and Response Division 12.20.2021, New Mexico Department of Health.



Investing for tomorrow, delivering today.

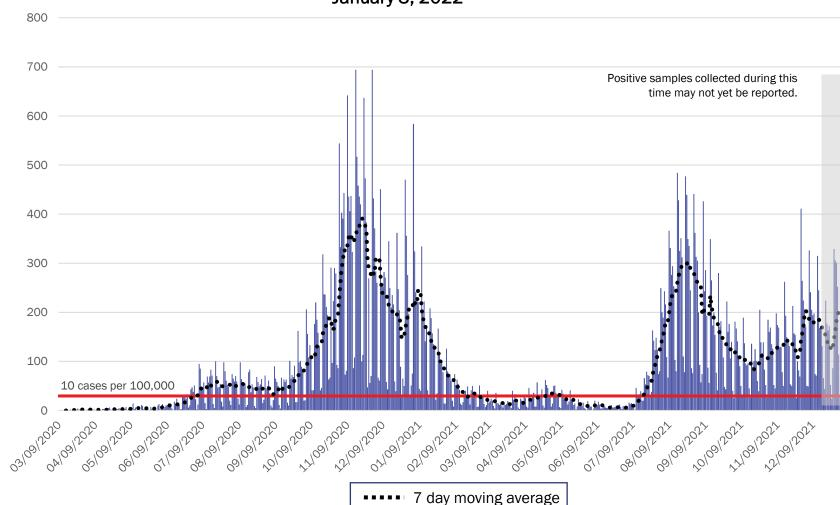
Northwest Region Case Count by Collection Date with 7 Day Moving Average January 3, 2022



Source: Infectious Disease Epidemiology Bureau, Epidemiology and Response Division 01.03.2022, New Mexico Department of Health.



Investing for tomorrow, delivering today.

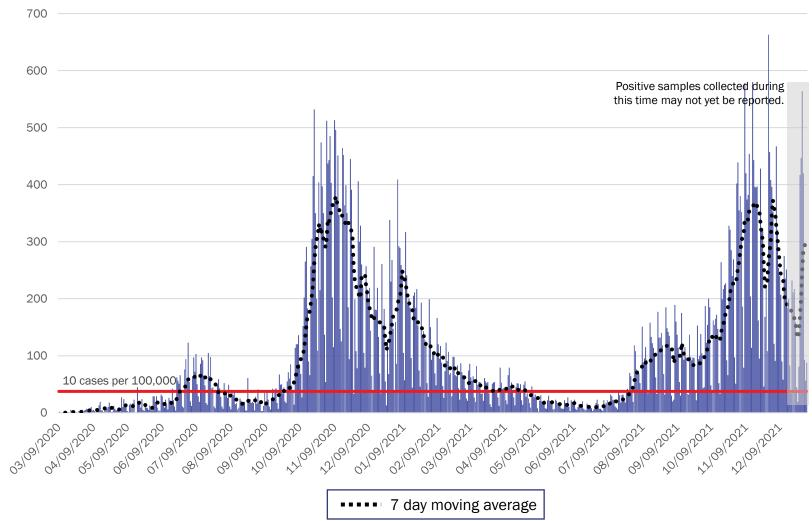


Southeast Region Case Count by Collection Date with 7 Day Moving Average January 3, 2022

Source: Infectious Disease Epidemiology Bureau, Epidemiology and Response Division 01.03.2022, New Mexico Department of Health.



Southwest Region Case Count by Collection Date with 7 Day Moving Average January 3, 2022



Source: Infectious Disease Epidemiology Bureau, Epidemiology and Response Division 01.03.2022, New Mexico Department of Health.



Investing for tomorrow, delivering today.

New Mexico Status Updates

- <u>Case count</u>: Statewide, daily case counts are increasing.
- <u>Hospitalizations</u>: COVID-19 hospitalizations are decreasing.
- <u>Deaths</u>: COVID-19 deaths are decreasing.

For more information, please visit the <u>Epidemiology Reports</u> page on the NMDOH COVID-19 website: <u>https://cv.nmhealth.org/epidemiology-reports/</u>



Investing for tomorrow, delivering today.